FINANCIAL SYMPOSIUM

November 9 & 10, 2021

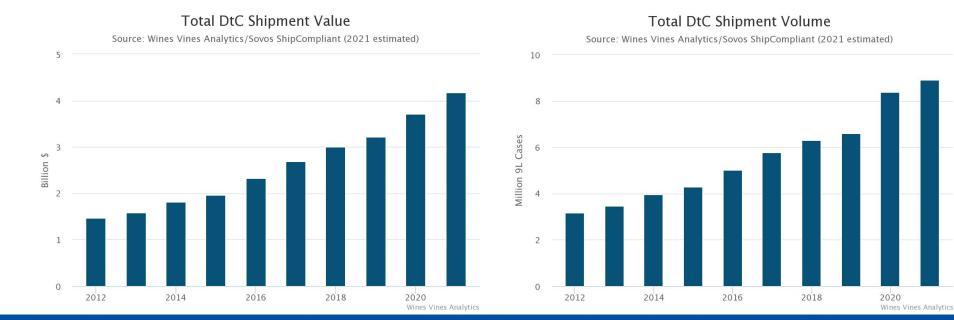
CIA @ Copia, Napa



2021 Winery DtC Shipments Sovos ShipCompliant

Value Should Surpass \$4 Billion

Volume Rising to 9 million cases



Financia symposium



an

DtC Shipments So Far

SOVOS ShipCompliant

September \$\$ up 15% to \$359M

Volume Gains 5% to 710K Cases

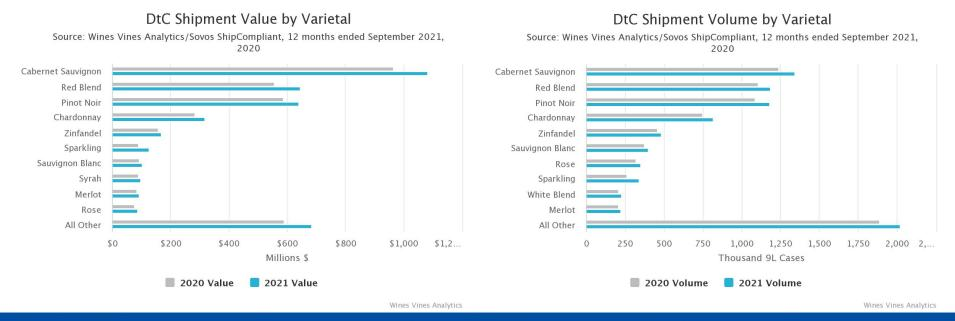




Shipments by Wine Type Sovos ShipCompliant

Cab Still King at +\$1 Billion

Sparkling Gains 32% in Volume





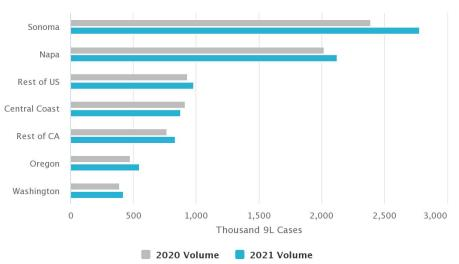


Shipments by Winery Region Sovos ShipCompliant

Napa Jumps to \$1.75 Billion



Sonoma Claims 33% Total Volume



DtC Shipment Volume by Winery Region

Financia symposium

November 9 & 10, 2021 CIA @ Copia, Napa

Wines Vines Analytics



Top Destination States

SOVOS ShipCompliant

Top 10 DtC Shipment Destination States						
Destination State	2021 Value	2021 Volume	Value Share	Volume Share	% Chg Value	% Chg Volume
California	\$1,319,522,743	2,454,895	33%	29%	32%	26%
Texas	\$331,267,398	607,971	8%	7%	16%	17%
New York	\$198,437,180	497,363	5%	6%	20%	34%
Florida	\$237,498,530	464,585	6%	5%	31%	38%
Washington	\$184,692,236	456,062	5%	5%	28%	24%
Pennsylvania	\$122,441,222	385,529	3%	5%	57%	90%
Oregon	\$166,416,184	340,888	4%	4%	44%	34%
Illinois	\$145,879,885	302,016	4%	4%	13%	22%
Colorado	\$109,063,150	270,171	3%	3%	35%	42%
Virginia	\$85,513,592	195,290	2%	2%	20%	19%



2022 Annual DTC Report Coming Jan. 20 DTC Wine Symposium

Andrew Adams andrew@winesvinesanalytics.com Editor Wine Analytics Report

winesvinesanalytics.com



SOVOS ShipCompliant



FINANCIAL SYMPOSIUM

November 9 & 10, 2021

CIA @ Copia, Napa