

Getting "old" data into QuickBooks Online

Debra Kilsheimer





CPE Process



In order to receive CPE credit

- Be sure to sign in or scan your badge for this session
- You must stay in the session for the duration of the training
- This session is eligible for 2 hours of CPE
- CPE certificates are emailed directly to you within 4 weeks of the conference date to the same email address you used to register



@debbiekilz

Today's speaker



Debra Kilsheimer
Behind the Scenes Financials, Inc.
@debbiekilz



Agenda

Purpose

Pricing

Tools

Demo

After action analysis

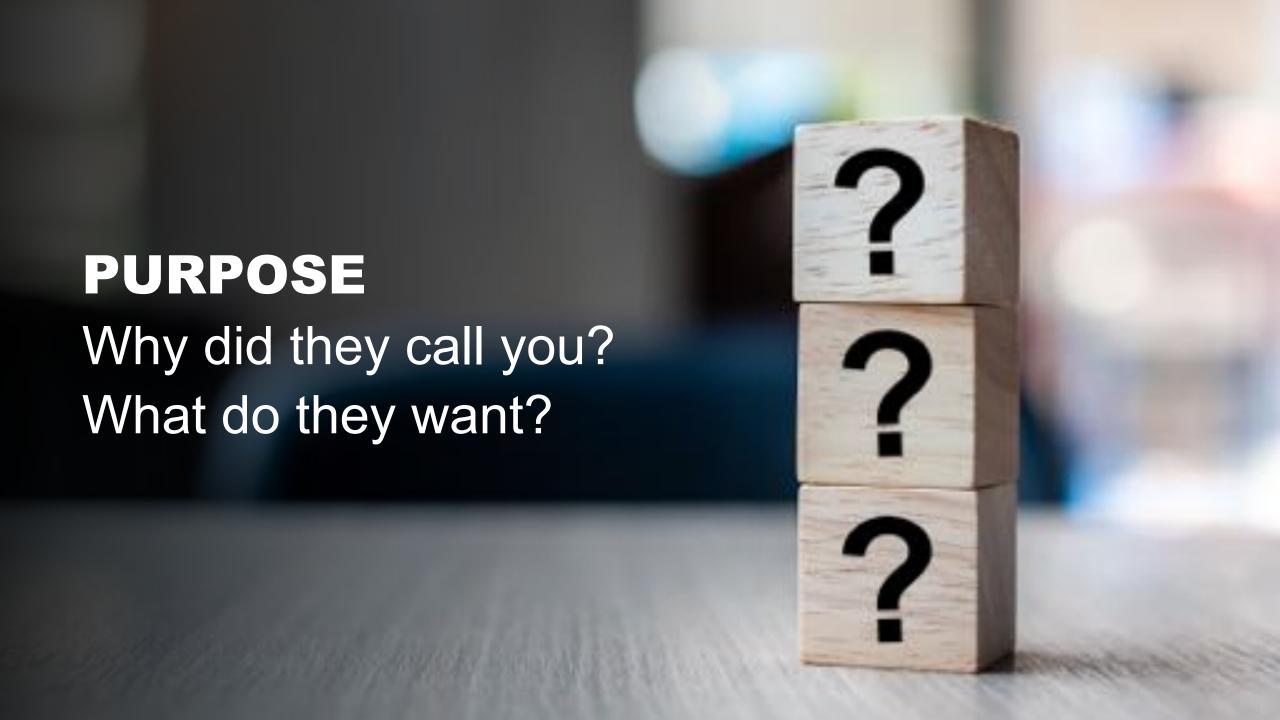
Questions





#QBConnect

@debbiekilz





Perfect books are expensive"

- Debra Kilsheimer

CLIENT INFORMATION

What the client provides It's all about the Balance Sheet



TOOLS

The Wizarding World of YOU!



DEMO:

Step #1: Setting up the QuickBooks Online file



Step #2 Getting in the data!



Step #3

Reconciling the Balance Sheet accounts



Step #4

Reviewing the Income statement



Step #5

Finalize with your customer



AFTER ACTION ANALYSIS





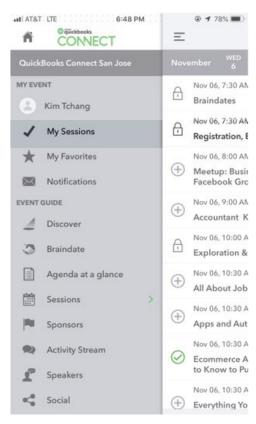
One last thing...



Rate this Session on the QuickBooks Connect Mobile App

Provide feedback to help us design content for future events


1. Select **Sessions**



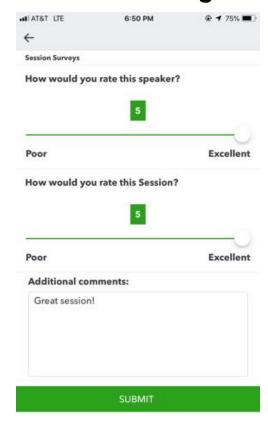
2. Select Session Title



3. Select **Survey**



4. Add Ratings

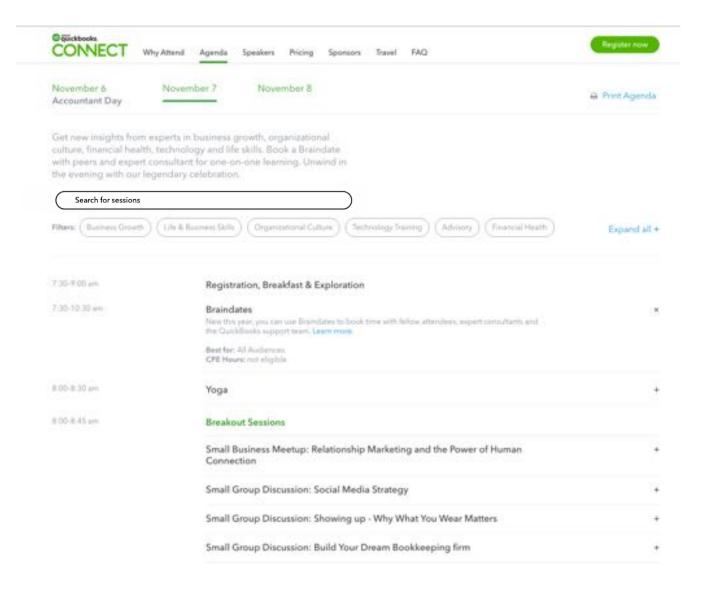




Material Download

- 1. Find the session on the agenda
- 2. Select + for more information
- 3. Download PDF of slides and/or supplemental material

https://quickbooksconnect.com/agenda/







o quickbooks. CONECT

