Rabbit Storage for El Capitan

Fast I/O through Big, Pointy Teeth

Brian Behlendorf – behlendorf@llnl.gov Olaf Faaland – <u>faaland1@llnl.gov</u>


LUG May 2023





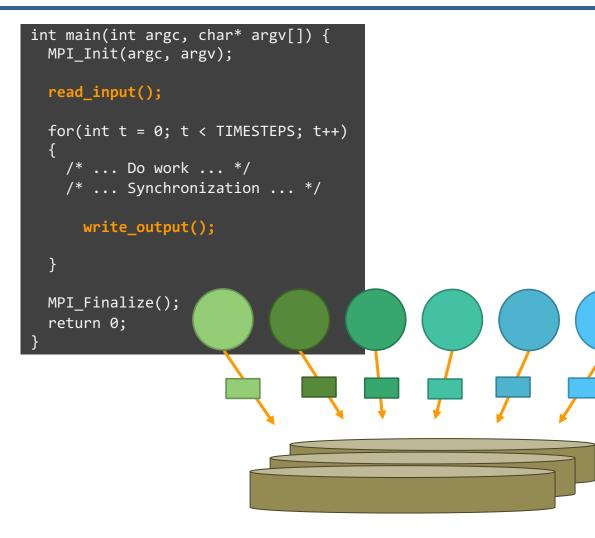
Storage systems' job is getting more challenging

- El Capitan reflects general changes in HPC
- Compute rates growing faster than I/O rates and storage capacity
 - Sierra 125 petaFLOPs
 - El Capitan 2 exaFLOPs (projected)
 - Not so easy to make the file system 16x as fast and 16x as large
- Need to support traditional HPC I/O workloads
 - Defensive I/O / checkpoints / reading input files / writing output
 - Existing codes need be able to run with minimal to no modifications
- Also need to support new computing paradigms on our systems
 - Machine learning, Al
 - Complex simulation workflows
 - In situ analysis and data reduction
 - I/O libraries and tools
- What can we do?





Traditional HPC workloads – the usual suspects



- Lustre works great, it's what it was built for!
 - But there are some things to be aware of
- Within one simulation, processes perform file operations simultaneously, increasing load and contention on the global parallel file system
- Multiple simulations running at the same time compete in ways mysterious to users
- Past burst buffer implementations not widely adopted
- What can be done:
 - Good: do less I/O
 - Better: faster filesystem built with SSDs
 - Better still: usable burst buffer
 (AKA file system per running application)



Machine learning training workloads are stressing the I/O system in new ways for HPC systems

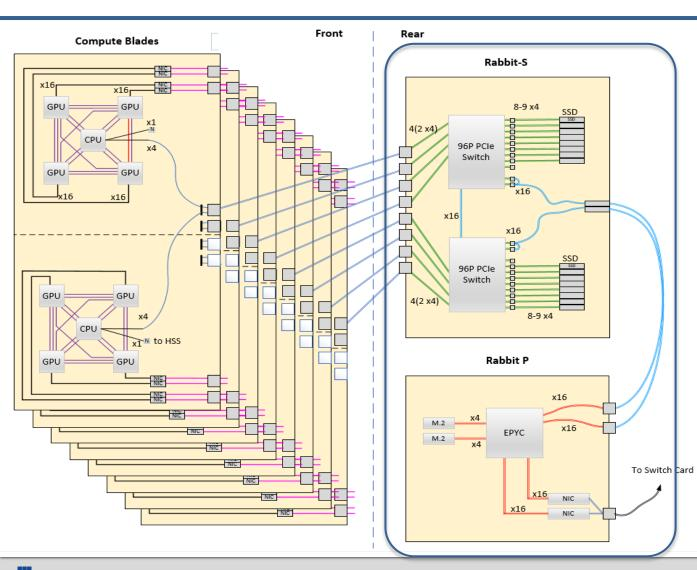


LBANN: Livermore Big Artificial Neural Network Toolkit: https://github.com/LLNL/Ibann

- Machine learning training performs a large number of small, random reads
- Parallel file systems are not designed for this workload - local low-latency storage is a better fit
- Example: LBANN crashed Sierra with a large-scale training run with 1000 trainers
- What can be done:
 - Good: optimize for parallel file systems
 - Better: direct PCIe attached block storage
 - Best: low-latency shared storage on multiple nodes



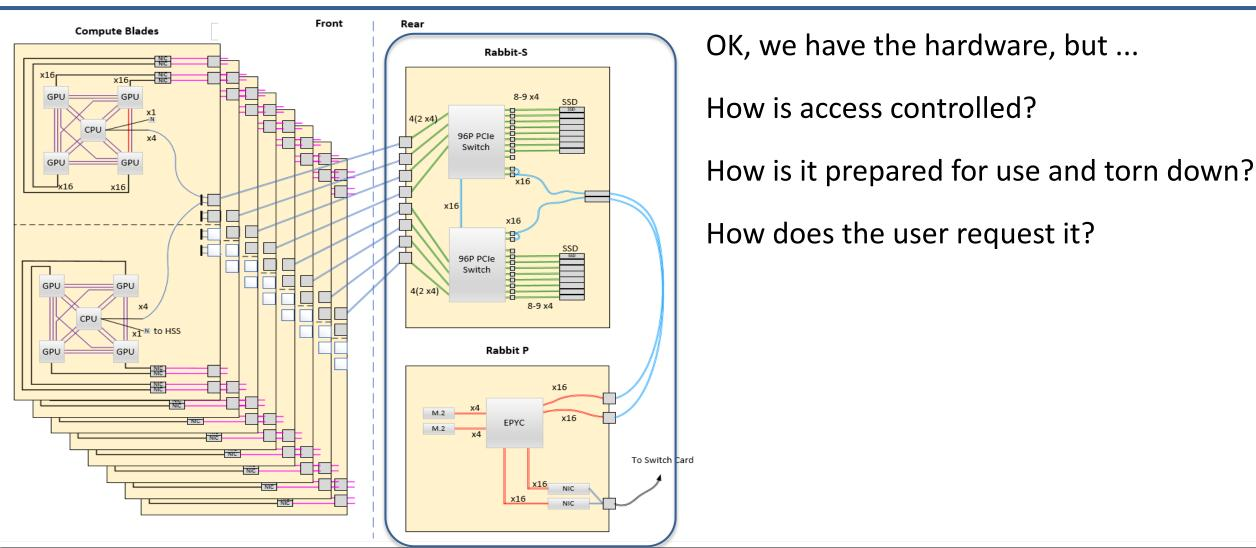
Rabbit module: in-chassis local storage++



- Architecture which can support both usage models with shared storage hardware
- One Rabbit module per compute chassis
 - 18 SSDs in the Rabbit-S storage enclosure
 - Rabbit-P AMD Epyc based storage node
- SSDs directly PCIe attached to the Rabbit-P node and compute blades
- Rabbit-P node connected to the highspeed interconnect




Rabbit module: in-chassis local storage++



Lawrence Livermore National Laboratory



Operating system stack



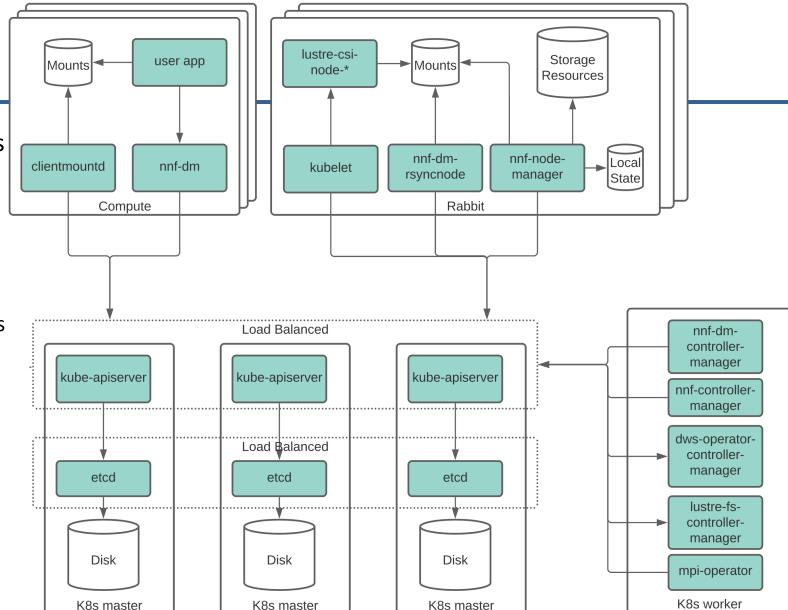
- Nodes run Tri-Lab Operating System Stack (TOSS) *
 - Linux distribution focused on HPC clusters
 - All the good bits from RHEL plus more, including ...
 - ZFS and Lustre
 - Kernel with addition drivers necessary (minimal changes)
 - Flux, Kubernetes, and Rabbit (NNF) software

* https://dl.acm.org/doi/10.5555/3433701.3433754



Rabbit storage orchestration stack

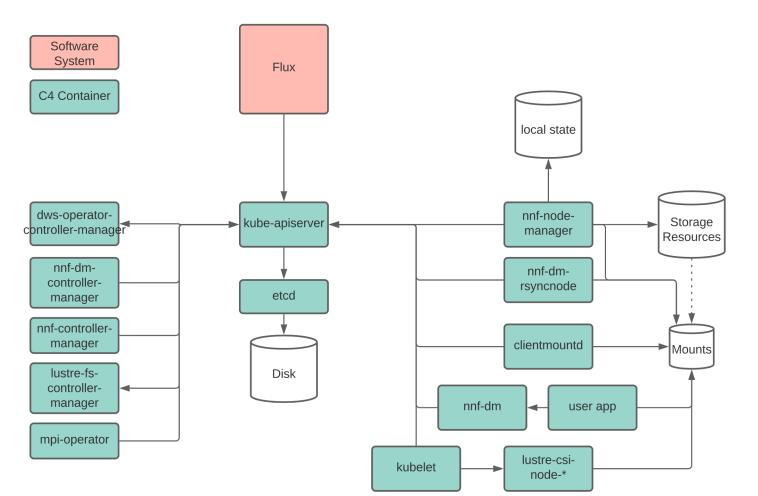
- Managed by HPE provided containers
 - Reconfigures PCIe fabric
 - Creates / destroys NVMe namespaces
 - Creates / destroys filesystems
 - Performs asynchronous data staging
 - Rabbit storage state maintained in etcd
 - Interprets job provided storage requests
- Developed for a Kubernetes cluster
 - K8s deployed on TOSS (stateless)
 - Integrated with Ansible
 - K8s on rabbit and worker nodes
 - Redundant K8s master nodes
- Services running on compute nodes
 - Filesystem mount daemon
 - Data movement daemon





Flux resource manager allocates compute and storage

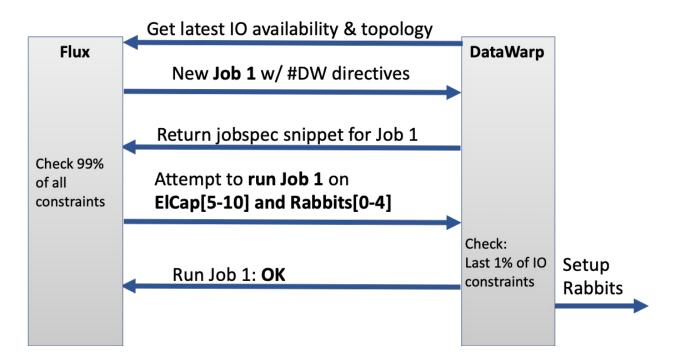
- Flux uses NNF interfaces to allocate and control resources
- Rabbit Kubernetes's interfaces were co-designed with HPE to support Flux
 - Exposed resource granularity
 - Resource discovery interface
 - Resource request translation interface
 - Resource allocation interface
 - Performance degradation notification
- Requires unique scheduling capabilities not provided by traditional HPC schedulers
 - Locality aware scheduling for compute and storage resources





Dynamic reconfiguration between node-local and job-local storage

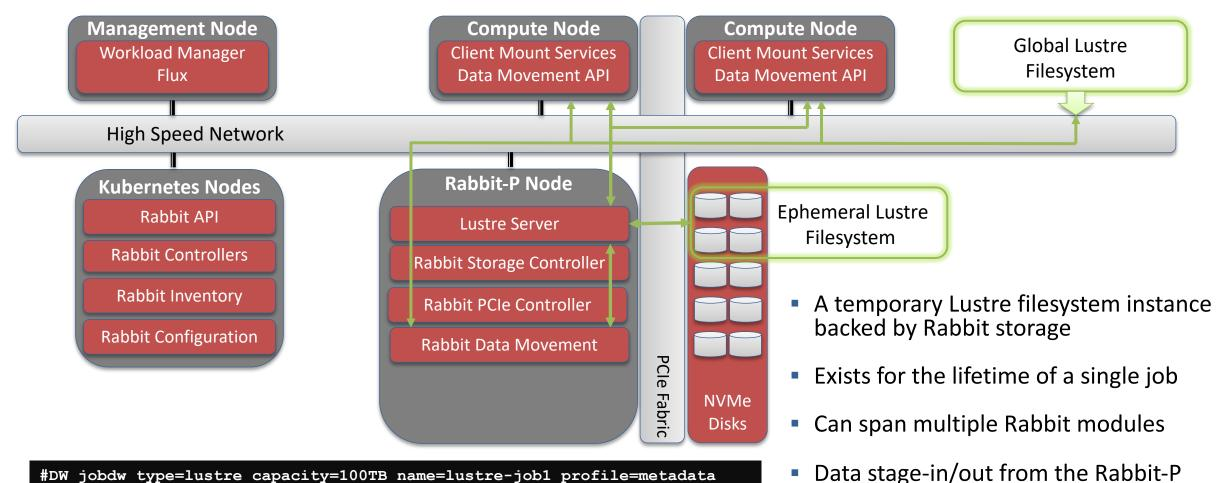
- DataWarp directives (#DW)
 - jobdw ephemeral filesystem
 - stage_in copy data in before job
 - stage_out copy data out after job
 - create_persistent persistent filesystem
 - destroy_persistent
 - persistentdw
 - container request user container
- Directives provided to Flux as part of the user's job script
- Multiple directives can be specified



A Model of Interaction Between DataWarp and Flux



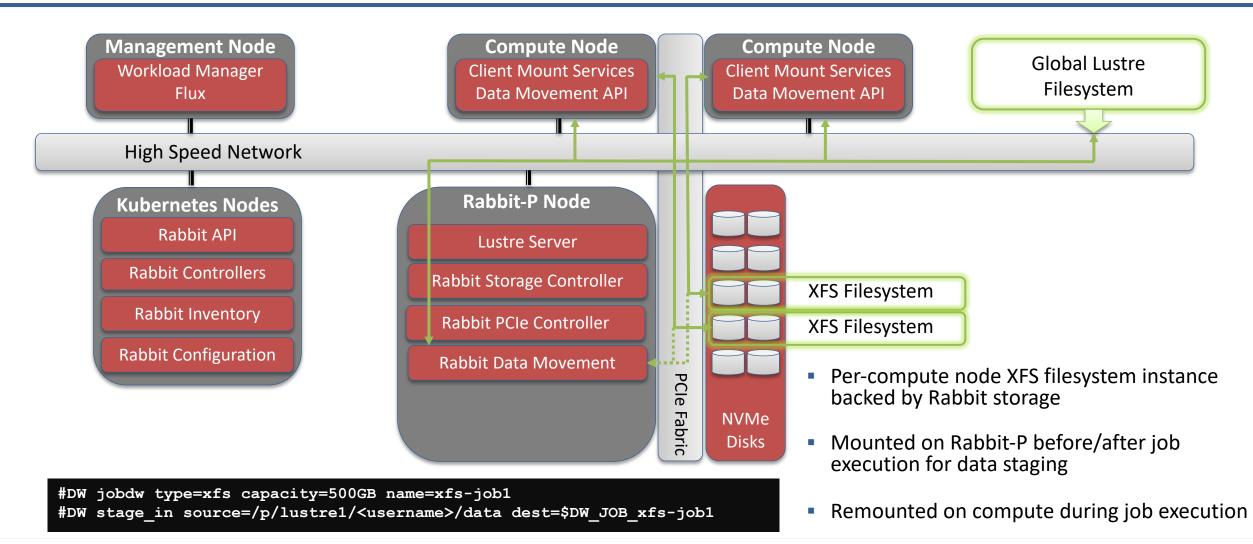
Ephemeral Lustre and data staging



#DW jobdw type=lustre capacity=100TB name=lustre-job1 profile=metadata #DW stage out source=\$DW JOB lustre-job1 dest=/p/lustre1/<username>/data/

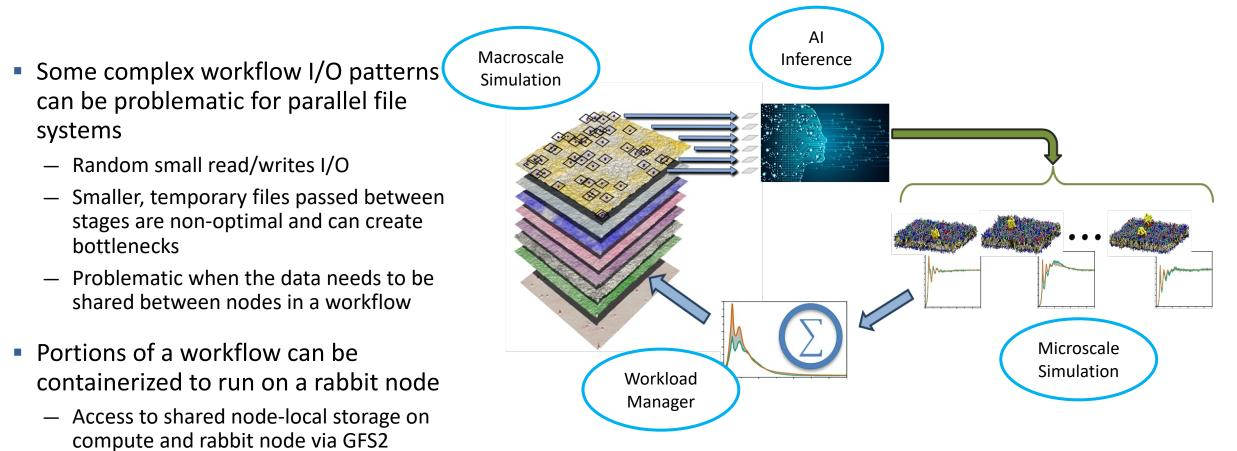


Ephemeral direct attached local filesystem and data staging





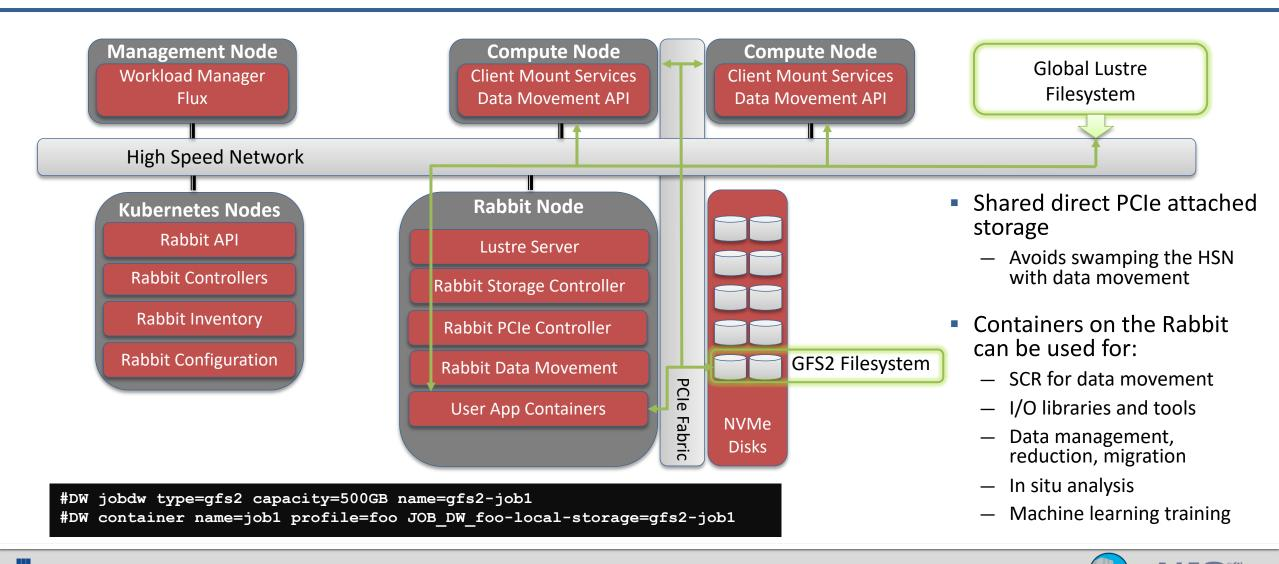
More complex workflows can take advantage of containers and local shared storage



MuMMI: Machine-Learned Modeling Infrastructure: https://github.com/mummi-framework, Di Natale, SC'19



Complex storage workflows using a user container



14

Scalable Checkpoint / Restart (SCR) Library support

Currently working to add Rabbit support to SCR

- Plan to support all three ephemeral file system types (Lustre, xfs, GFS2)
 - When using Lustre and xfs, data movement to permanent file system will be via threads running on compute nodes
 - When using GFS2, goal is to do data movement on rabbits in a container
- An "out-of-the-box" option to utilize the Rabbits for some applications
- An example implementation for reference purposes

https://github.com/LLNL/scr

https://computing.llnl.gov/projects/scalable-checkpoint-restart-for-mpi



Applications can gradually adopt new strategies to support their I/O needs

- 1. Applications can still just write/read to the Lustre capacity tier (Will work but will not have scalable bandwidth compared to Rabbits.)
- 2. Applications allocate file systems on Rabbit using HPE-provided options for faster performance than global Lustre capacity tier
- 3. Applications utilize software libraries / tools integrated with Rabbit to provide even better performance and portability
- 4. Workflow, analytics frameworks, I/O middleware can be ported to the Rabbits and provide better performance and new capabilities to codes



EL CAPIT

Progress So Far



- Early Access System with Rabbit prototype hardware installed at Livermore
- Containerized HPE Rabbit software deployed to TOSS-based Kubernetes environment
 - Starting to test out delivered functionality
- Hardware / software shakeout, evaluation, and testing underway
 - Uncovered several hardware / firmware issues
 - Iterated with HPE through software issues via github
- Continued integration work (Flux, TOSS, Kubernetes, monitoring, etc)
- Additional prototype Rabbits being installed now



Rabbit Resources

- Rabbit software has been open sourced and is available at GitHub
 - Using PRs, Issues, Actions, and container repositories
- Documentation:
 - <u>https://nearnodeflash.github.io</u>
- Source code and container repositories:
 - <u>https://github.com/NearNodeFlash/nnf-dm</u>
 - <u>https://github.com/NearNodeFlash/nnf-sos</u>
 - <u>https://github.com/NearNodeFlash/nnf-deploy</u>
 - <u>https://github.com/NearNodeFlash/lustre-fs-operator</u>
 - <u>https://github.com/HewlettPackard/lustre-csi-driver</u>
- Entertainment:
 - <u>https://en.wikipedia.org/wiki/Rabbit_of_Caerbannog</u>





Flux Framework Resources

- Flux software has been open sourced and is available at GitHub
 - Using PRs, Issues and Actions
- Documentation:
 - <u>https://flux-framework.readthedocs.io/en/latest/</u>
- Source code repositories:
 - <u>https://github.com/flux-framework/flux-core</u>
 - <u>https://github.com/flux-framework/flux-coral2</u>
 - <u>https://github.com/flux-framework/flux-sched</u>





Thank you!



This work was performed under the auspices of the U.S. Department of Energy by Lawrence Livermore National Laboratory under Contract DE-AC52-07NA27344.



