

## Navigating the evolving digital organization

April 2024

#### Today's Agenda

### 1. Risk in Modern Technology

### 2. Internal Audit Digitization

### 3. What Next?

### **4.Q&A**



#### **Session Objectives**

We will cover important aspects of agility and tech enablement in internal audit practices, including:

- Identifying scenarios where technology and risk evolve to impact business risk and the required internal audit activities (signals observability, continuous monitoring, etc.)
- Proactive strategies to enable internal auditors to plan and execute with agile techniques and technology solutions
- > Overview of real-life scenarios, approaches, and solutions from across industries
- Forecast of short- and long-term opportunities for internal auditors, with a focus on analytics, automation, and artificial intelligence

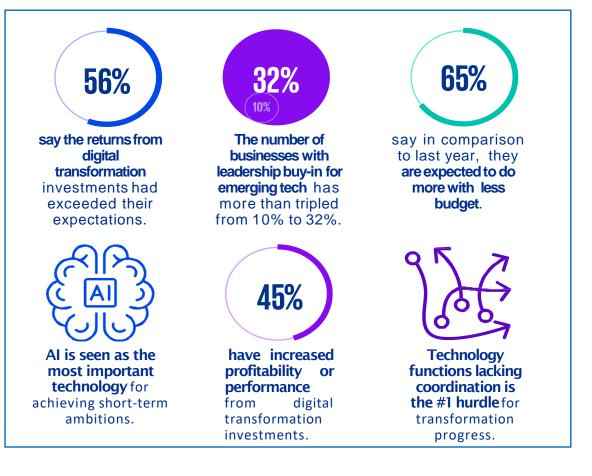


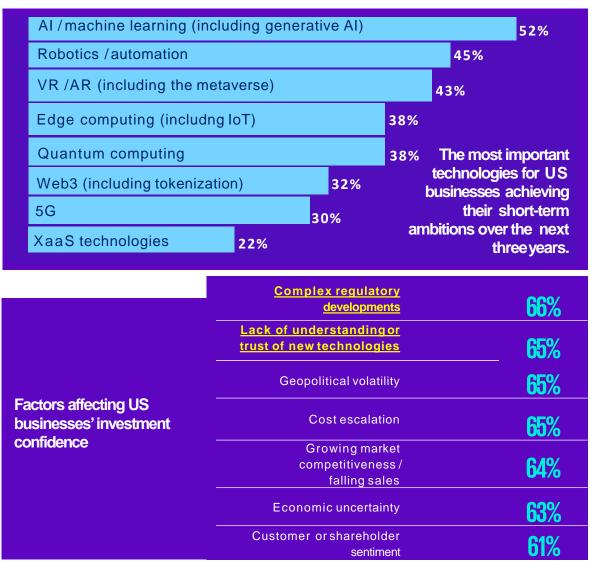
### **Risk in Modern Technology**



### Modern technology evolution

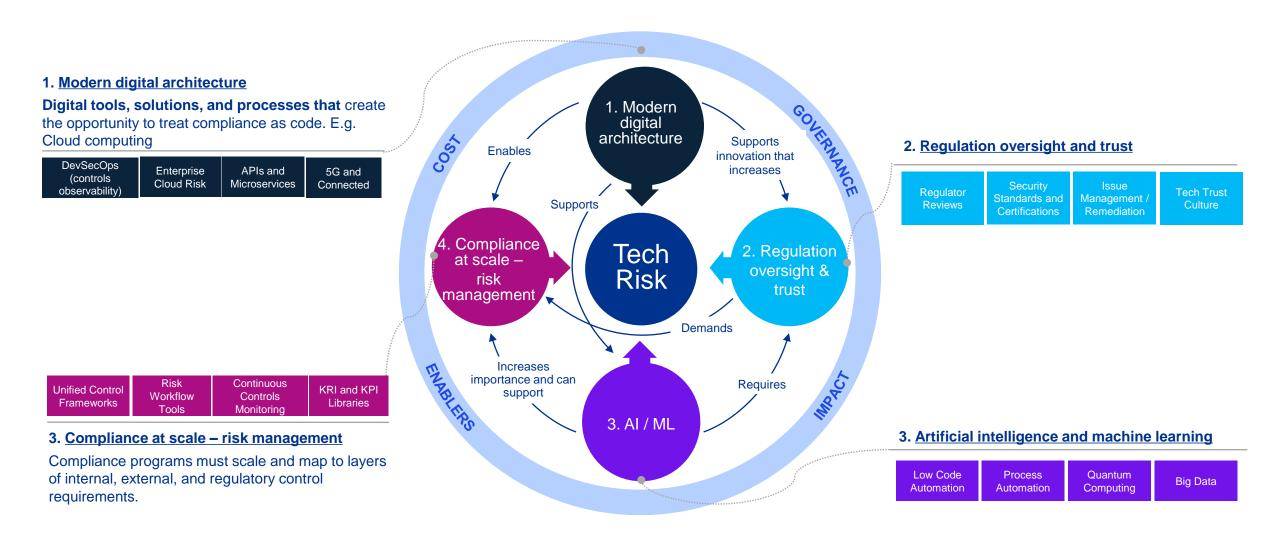
The 2023 US Technology Survey Report provides an outlook on the digital plans and priorities of US organizations, reflecting data from 400 US enterprise technology leaders.





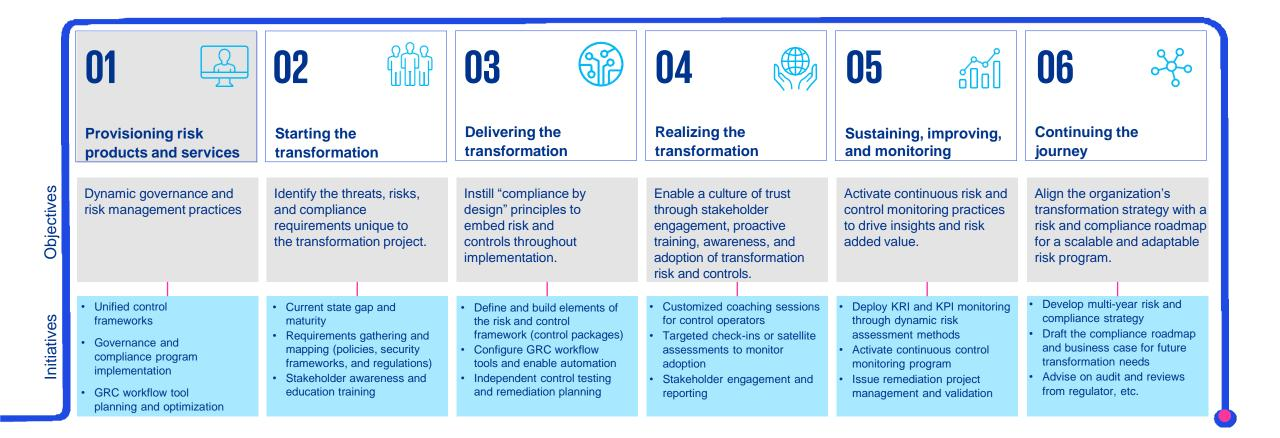


### Modern technology continues to change the risk landscape



KPMG

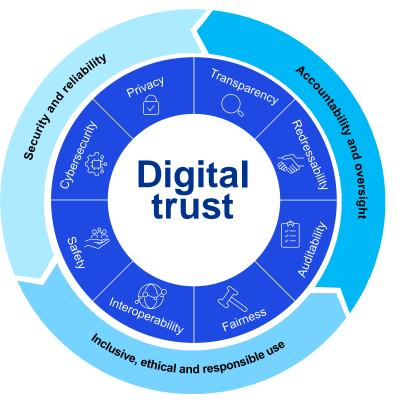
#### In response, proactive and value-driven risk management must be embedded in tech-transformation cycles





# A digital trust framework may be employed to achieve sustainable approach to risk

A framework can be used to define digital trust goals and help drive consistency throughout the organization as modern technologies are evaluated and operationalized.





Source: World Economic Forum



### **Internal Audit Digitization**



## Internal Audit must deliver value as it aligns with enterprise technology transformation

Internal Audit should leverage a more agile and dynamic approach to respond to the organization's changing risk landscape and deliver on its value promise to protect and enhance organizational value.

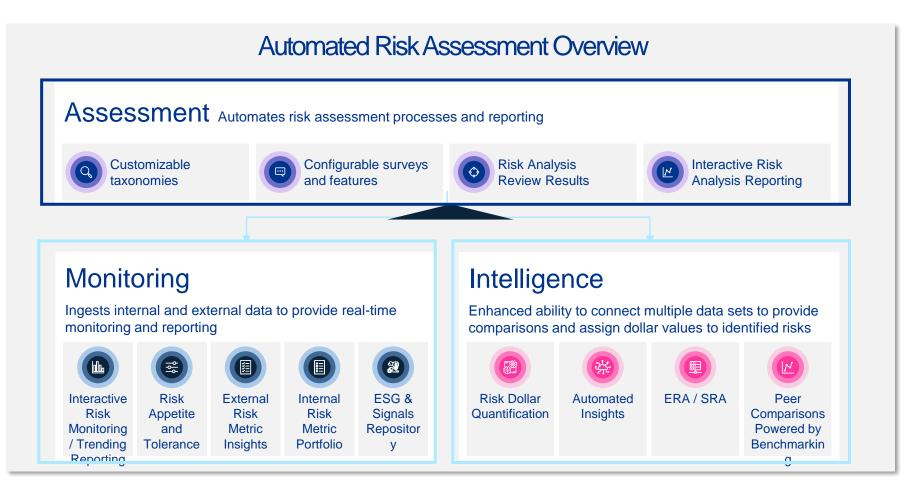




### Automated risk assessment - Risk assessment and planning



Risk assessment solutions with built-in questionnaires defined based on relevant frameworks should be adopted. These solutions enable continuous risk updates by participating members of the organization, who provide qualitative and quantitative responses. Such solutions also provide external risk insights through which the company's risk and compliance maturity scale may be benchmarked.

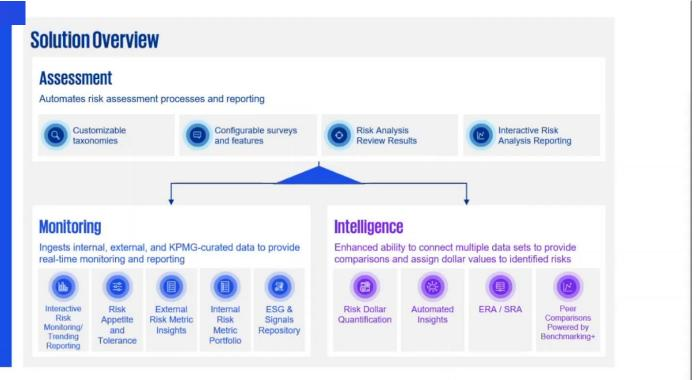






Our platform is built within the Microsoft Azure cloud, with additional survey and visualization tools leveraged for user interface and reporting capabilities.

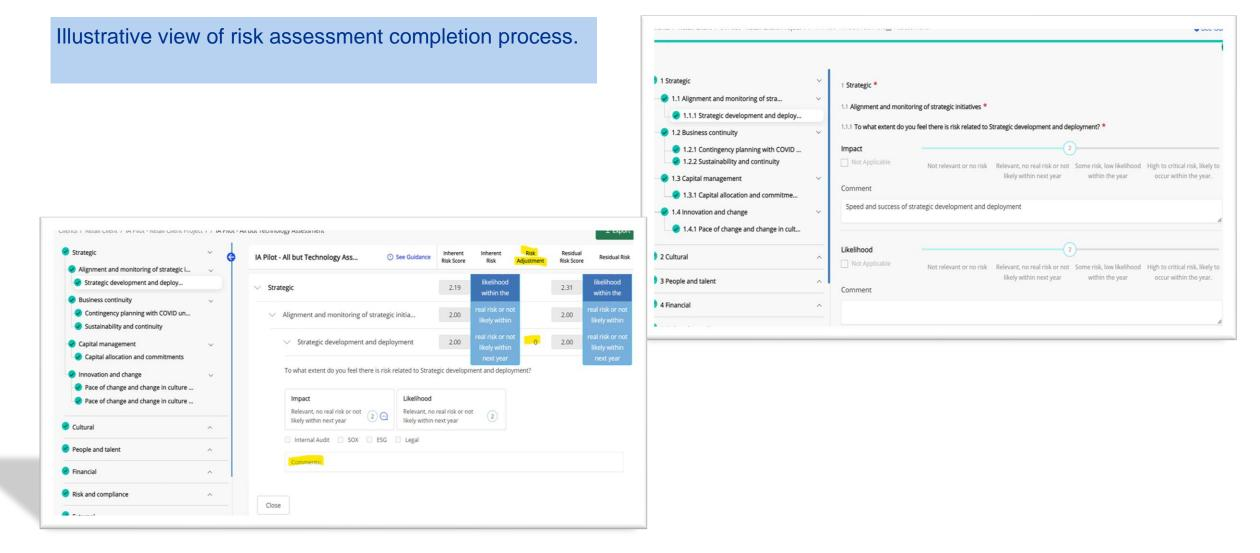
The solution provides three sets of capabilities through modules, which can be selected in part or whole to meet each organization's needs.





#### Automated risk assessment - Risk assessment and planning

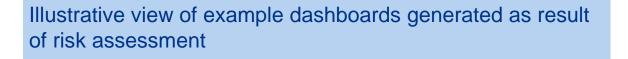






#### Automated risk assessment - Risk assessment and planning









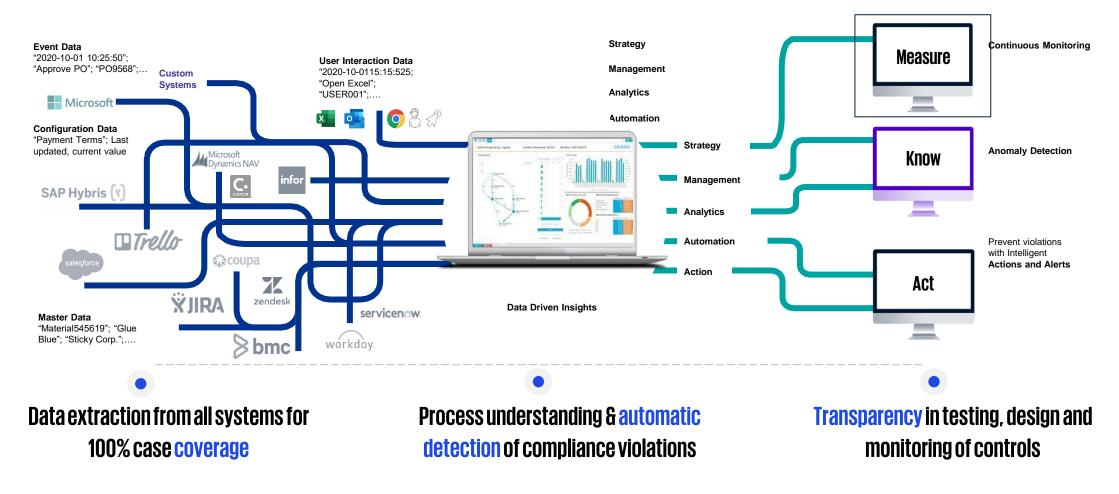
A Domain Detail report can be generated, detailing the risk hierarchy and scoring, which in turn can be exported for sharing more broadly.



#### **Process Mining-** Risk assessment and planning



#### Process mining is smart, big-data technology that may be used to derive data driven insights to target key risk areas using historical data.

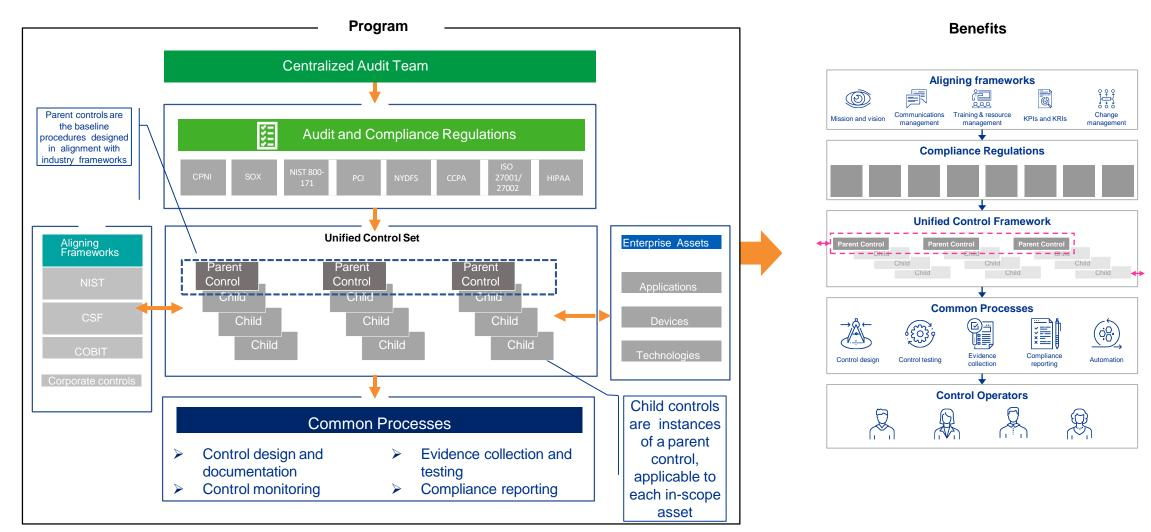




### **Unified controls framework -** Risk assessment and planning



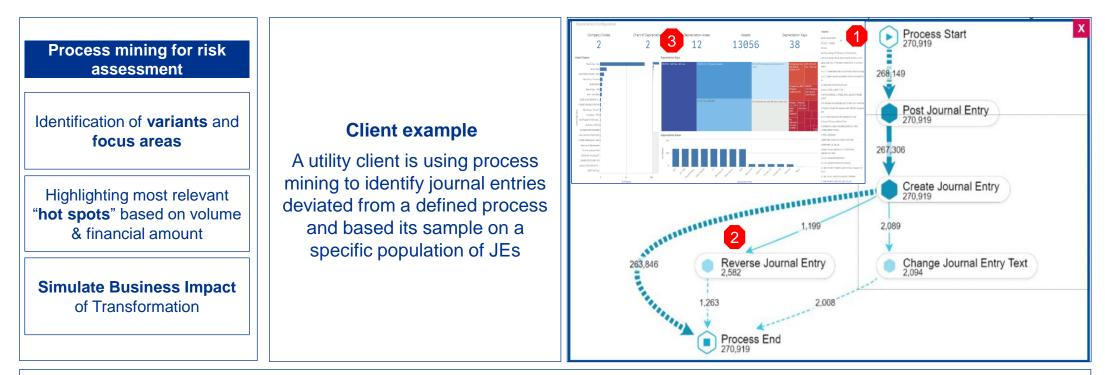
A unified framework creates scalable framework to onboard new programs and regulations while reducing testing redundancy (test once comply many).





© 2024 KPMG LLP, a Delaware limited liability partnership and a member firm of the KPMG global organization of independent member firms affiliated with KPMG International Limited, a private English company limited by guarantee. All rights reserved.





- Assess journal entries and identify manual versus automated entries.
- Identify reasons for rework (manual adjustment entries) and manual recurring entries. Identify opportunities where manual journal entries volume can be reduced.
- 3 Analyze key risk indicators: conflicting GL account combinations for debits and credits, round amounts, miscellaneous account postings, and other entries.



#### Unified controls framework - Risk assessment and planning

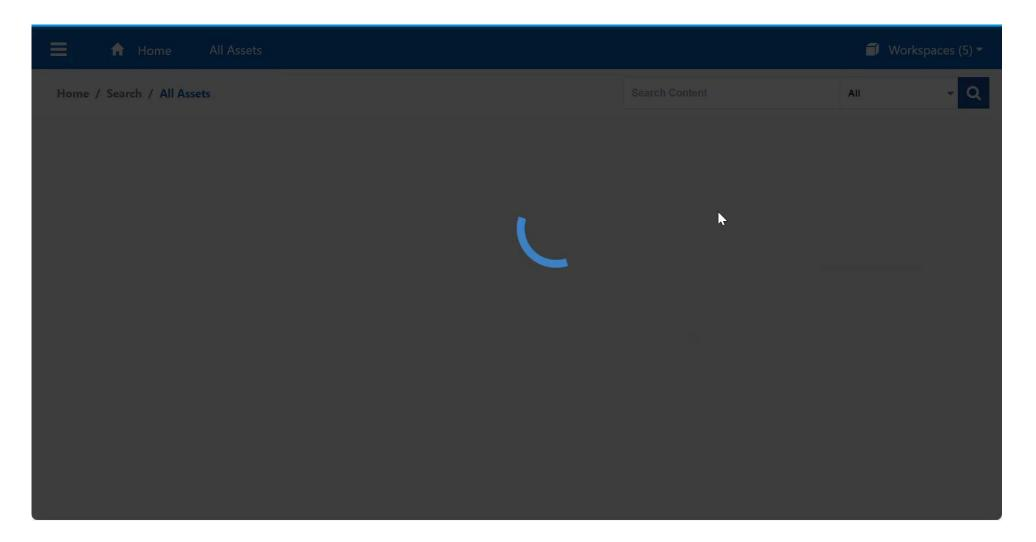




Control Details and Testing Procedures on hover

KPMG





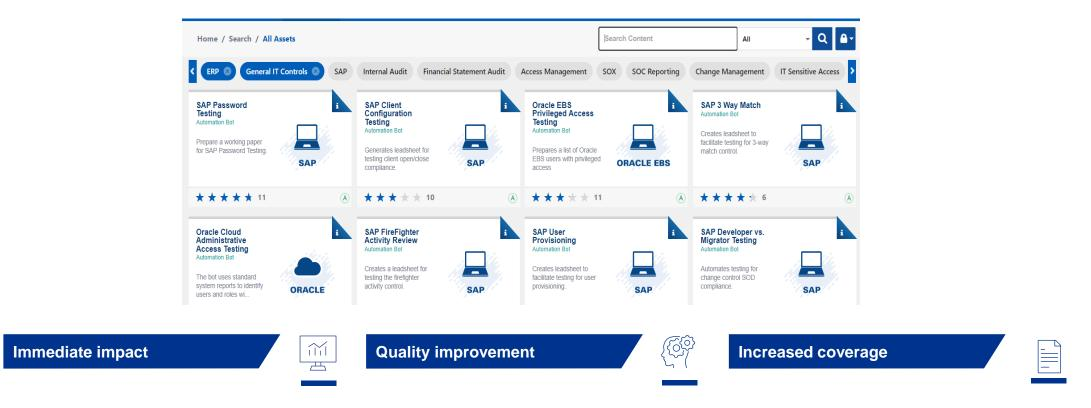


© 2024 KPMG LLP, a Delaware limited liability partnership and a member firm of the KPMG global organization of independent member firms affiliated with KPMG International Limited, a private English company limited by guarantee. All rights reserved.

#### **Testing Automation bots - Execution**



Illustrative view of a testing bot library of over 300 assets designed to enable controls performance, test procedures and administrative activities.

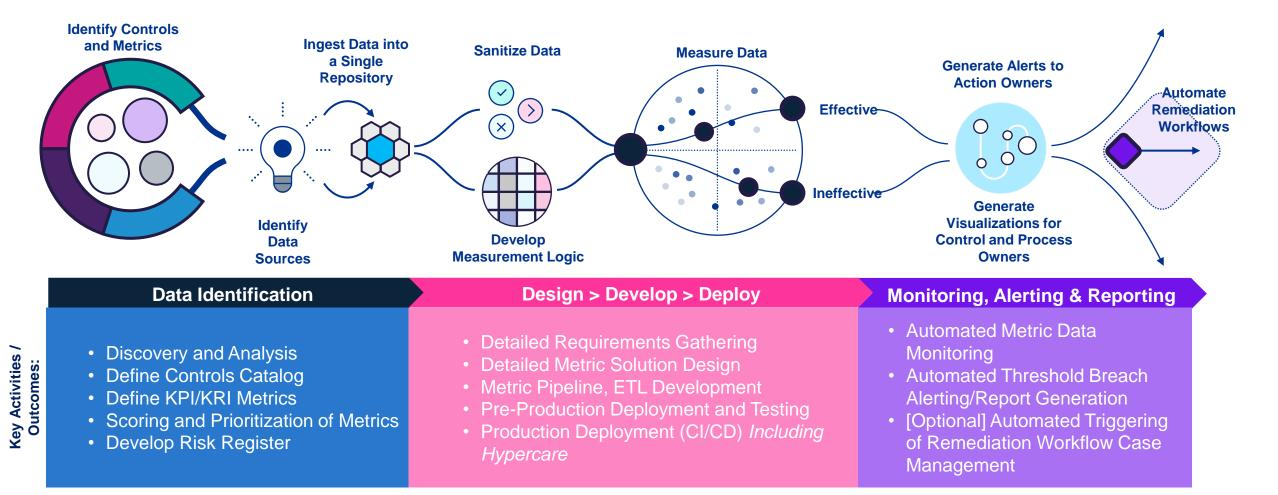




### **Continuous auditing and monitoring - Execution**



Data Analytics Tools allow teams to create and configure analytics that automate internal control tests. This allows repeatable analytical tests as often as desired to achieve more timely results with no incremental effort.

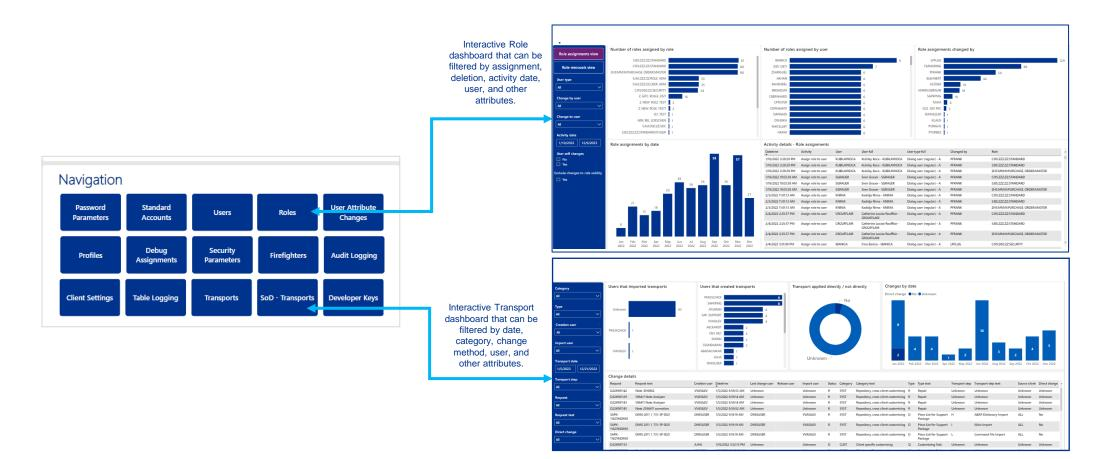




### **Continuous auditing and monitoring - Execution**



Illustrative example of a continuous monitoring tool (SAP ERP analyzer) that ingests and generates insights on anomalies and deviations that should be addressed.





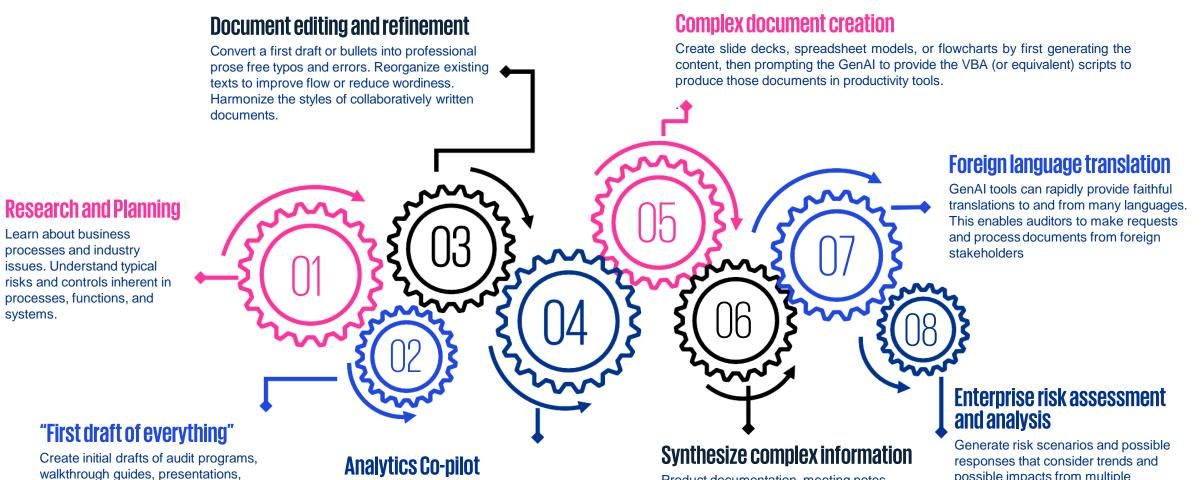
#### **Artificial Intelligence - Execution**





KPMG





walkthrough guides, presentations, narratives and more. GenAl can often save hours when creating a good starting point for audit documentation.

Draft SQL queries or Python scripts. Create algorithms and ideas about how to prepare and process data. Generate explanatory information about analytics and data.

Product documentation, meeting notes, standards, regulations, and even computer code can be summarized into plain language. Key data points can be extracted and summarized.

possible impacts from multiple perspectives.

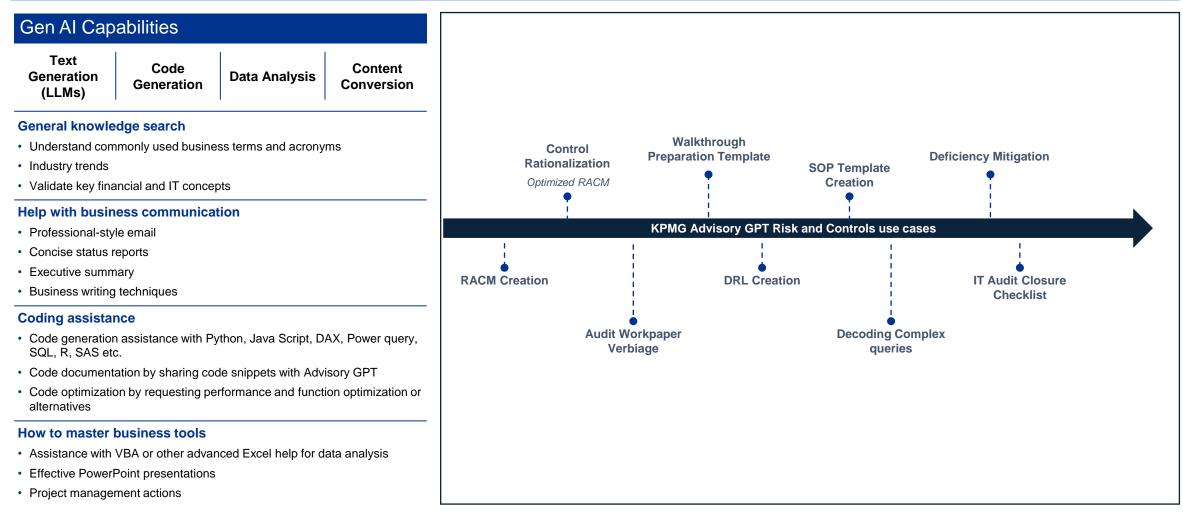


systems.

#### **Artificial Intelligence - Execution**



Illustrative example AI platform designed for risk and compliance to enable content creation, data analysis, and process automation through analysis of text, audio, and code patterns.





#### **KPI/SLA insight tracker -** Reporting



Illustrative example of KPI/SLA data-driven reporting, typically preconfigured through data visualization tools.

#### **Stakeholder Feedback**

Average of numeric scores from customer feedback surveys on a rating scale of 1 to 5

Minimum vs Expected Service Level



#### **Control Testing Speed**

Average time taken to complete testing cycles



#### **Quarterly Evaluation**

#### **Audit Plan Completion**

Percentage of approved audits completed by the agreed due date Minimum vs Expected Service Level (%)



**Quarterly Evaluation** 

#### **Control Testing Quality**

Percentage of control tests resulting in errors or requiring rework

Minimum: 7% | Expected: 4%



Quarterly Evaluation

#### Audit Report Timeliness

Average number of days between fieldwork exit and report issuance

45 days (Min)	30 days (Exp)

Monthly Evaluation

**AI-Driven Testing Rate** 

using AI-powered solutions

Percentage of controls tested

Minimum SL: 30%

Expected SL: 50%

**Quarterly Evaluation** 

#### **Control Completion Timeliness**

Percentage of control testing completed by due dates

Minimum vs Expected Service Level (%)



**Quarterly Evaluation** 

#### **Overall User Satisfaction**

Average user satisfaction score on a rating scale of 1 to 5



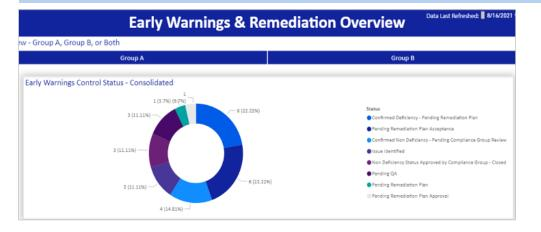
#### | <u>Minimum</u>: 3.0 | <u>Expected</u>: 4.1 |

Monthly Evaluation




#### **Status Dashboarding -** Reporting

Intelligent reporting enables reporting to key stakeholders at the "right" level. Each set of key stakeholders' value different information and must be provided level of reporting that is of most value to them. Below are illustrative examples of personalized reporting dashboards that enable agile and efficient decision-making.







140

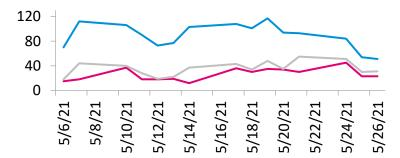
120

100





Audit Requests Trend Line

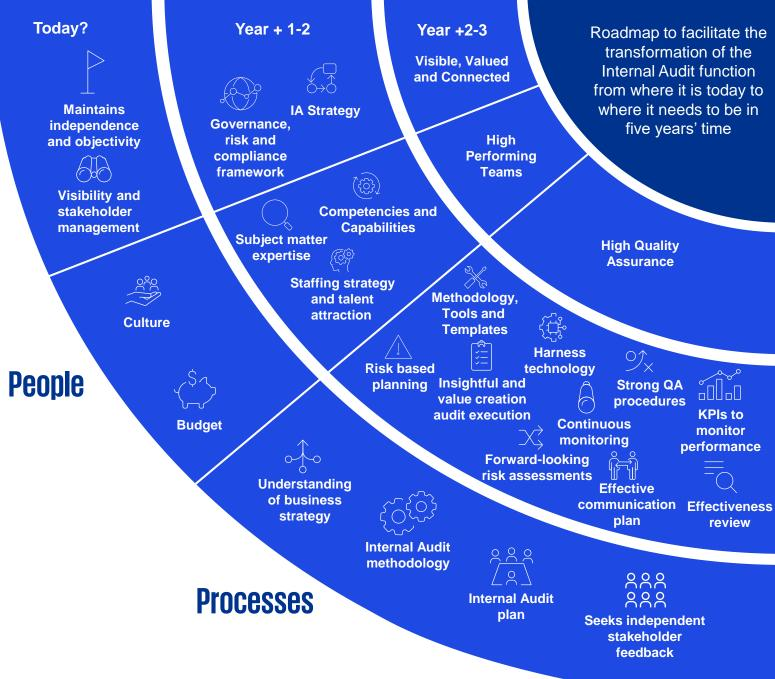








#### **Positioning**



KPMG

© 2024 KPMG LLP, a Delaware limited liability partnership and a member firm of the KPMG global organization of independent member firms affiliated with KPMG International Limited, a private English company limited by guarantee. All rights reserved.



Tamura Gidado Technology Risk Advisory Director @ KPMG



The information contained herein is of a general nature and is not intended to address the circumstances of any particular individual or entity. Although we endeavor to provide accurate and timely information, there can be no guarantee that such information is accurate as of the date it is received or that it will continue to be accurate in the future. No one should act on such information without appropriate professional advice after a thorough examination of the particular situation.

© 2024 KPMG LLP, a Delaware limited liability partnership and a member firm of the KPMG global organization of independent member firms affiliated with KPMG International Limited, a private English company limited by guarantee. All rights reserved.

The KPMG name and logo are trademarks used under license by the independent member firms of the KPMG global organization.

