FEA Midyear Meeting April 2023

Bank Analysis, Financials & FDIC Coverage

Gene Kennedy, EVP
Customers Bank

Disclaimer

This document contains proprietary and confidential information. It is intended solely for the use of the individual or entity to whom it is sent. Any dissemination, distribution, or copying of this document, in whole or in part, without express written permission of Customers Bank is strictly prohibited.

Contents

- Historical Analysis of Banks: the pre-March 2023
 Paradigm
- II. Key Elements of Bank Analysis in Today's Environment
- III. Going Forward: Resiliency in a Recession
- IV. FDIC Insurance & Options

I. Historical Analysis of Banks: the pre-March 2023 Paradigm

Ratings Agencies – An SVB Timeline

- Wednesday March 8th: SVB's Moody's rating: A3 (investment grade)
- Thursday March 9th: SVB stock drops 60%; \$42BN in customer withdrawals
- Friday March 10th: Regulators take control of SVB

Lessons:

- Bureaucracy: downgrade process too cumbersome, slow to react
- Black swan events: models are not designed to predict them
- Bad ratings are bad business: agencies give higher ratings to competitors' clients; miss out on deals after downgrades

Stock Price & Performance

- 22 analysts covering SVB had an avg. price target on the stock of \$261.81
- Stock was \$106.04 before regulators took over and shareholders were wiped out



Proud to be on @Forbes' annual ranking of America's Best Banks for the 5th straight year and to have also been named to the publication's inaugural Financial All-Stars list.

SVB Financial group (SIVB) stock price performance

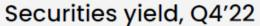


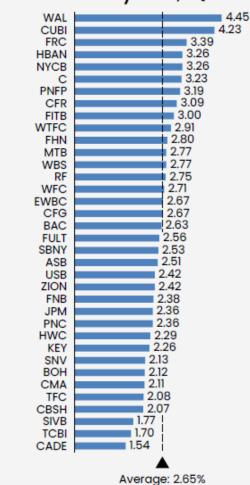
Size of Balance Sheet

- 4,844 banks in the U.S.
 - SVB: 17th largest by assets (\$209bn)
 - Signature: 32nd largest by assets (\$110bn)
- Too Big to Fail brought down banking system in 2008 it is really safer choice now?
- Merger mania of 2021, 2022
- Is Dodd-Frank being enforced as designed?

II. Key Elements of Bank Analysis in Today's Environment

Interest Rate Mgmt. - Securities Yield & Duration

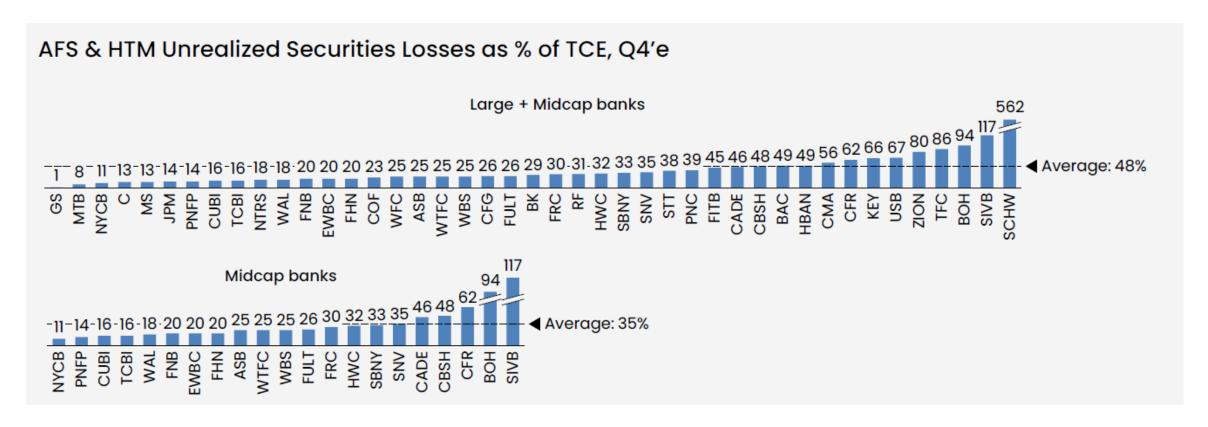




Securities duration, Q3'22

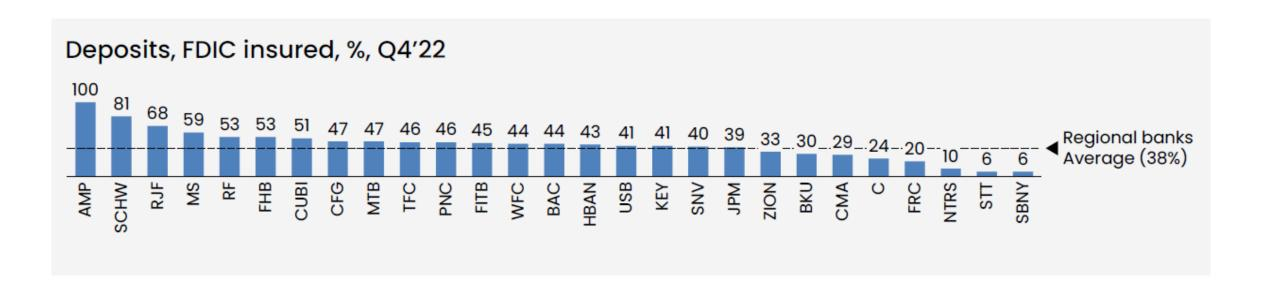
	3Q22	AFS or Total?	4Q22 AFS/HTM Mix (%)
Large-Caps			• •
TFC	6.8 yr	Total	55% / 45%
CFG	5.9	Total	71% / 29%
KEY	5.8	AFS	82% / 18%
FITB	5.5	AFS	100% / 0%
CMA	5.3	AFS	100% / 0%
RF	5.0	Total	97% / 3%
USB	5.0	AFS	45% / 55%
PNC	4.5	Total	32% / 68%
ZION	3.9	Total	52% / 48%
HBAN	nd	Total	58% / 42%
STT	2.7	Total	39% / 61%
NTRS	nd	Total	52% / 48%
C	2.0	Total	48% / 52%
BK	1.5	AFS	61% / 39%
Average	4.3		
Mid-Caps			
WTFC	7.1 уг	Total	47% / 53%
CFR	5.3	Total	87% / 13%
FULT	5.5	Total	67% / 33%
HWC	4.9	Total	66% / 34%
PNFP	4.9	Total	54% / 46%
TCBI	nd	Total*	74% / 26%
SBNY	4.6	Total	71% / 29%
FRC	4.3	AFS	11% / 89%
FNB	4.0	AFS	44% / 56%
CBSH	3.9	AFS	100% / 0%
CADE	nd	Total	100% / 0%
SIVB	3.7	AFS	22% / 78%
WBS	3.6	AFS	55% / 45%
CUBI	1.7	AFS	78% / 22%
Average	4.2		

Liquidity Management – Regulatory Capital Impact of Unrealized Losses in Securities Portfolio



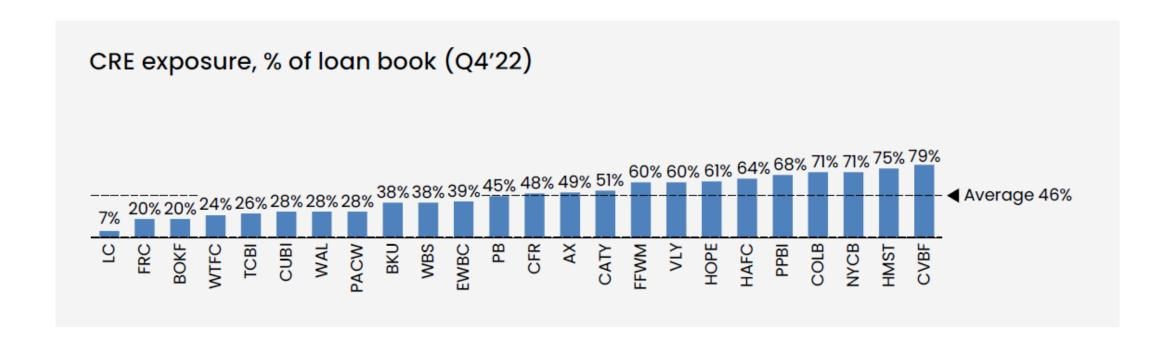
(1) Source: Jeffries Research, Data as of 12/31/22; report dated 3/12/23

Diversification of Balance Sheet – Insured Deposits and Funding Volatility

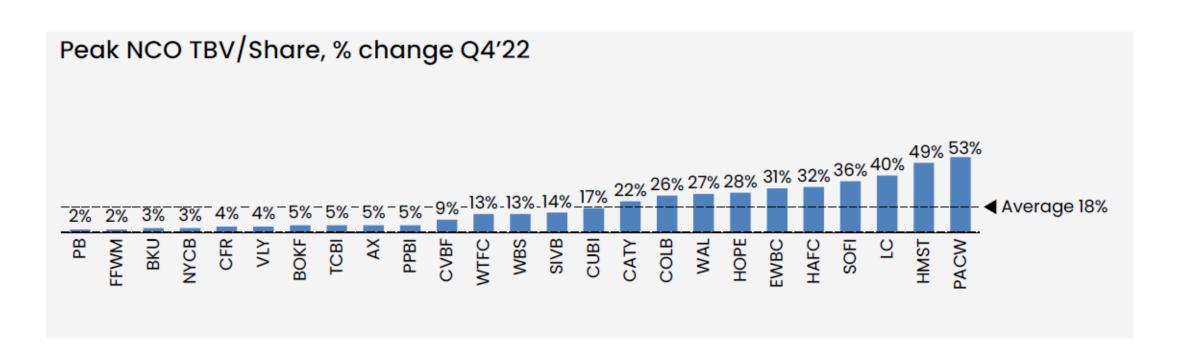


III. Going Forward: Resiliency in a Recession

Credit Risk: Commercial Real Estate Concentration



Credit Risk: Increasing Charge-offs Going into a Recession



IV. FDIC Insurance & Options

FDIC Insurance – Quick Background

- Established in 1933 in response to the Great Depression
- Banks pay assessment charges into the system to provide funding
- Uneventful until the 1980's: high interest rates, deregulation, recession brought most bank failures since WWII; S&L crisis; 1988: 200 banks fail; FDIC loses money for the first time
- 2008: temporary increase in insurance from \$100k to \$250k in response to subprime mortgage crisis and largest bank failure (WaMu \$310bn assets);
 later made permanent
- Typical winddown through purchase and assumption of failed bank's assets

Account Titling/Structuring

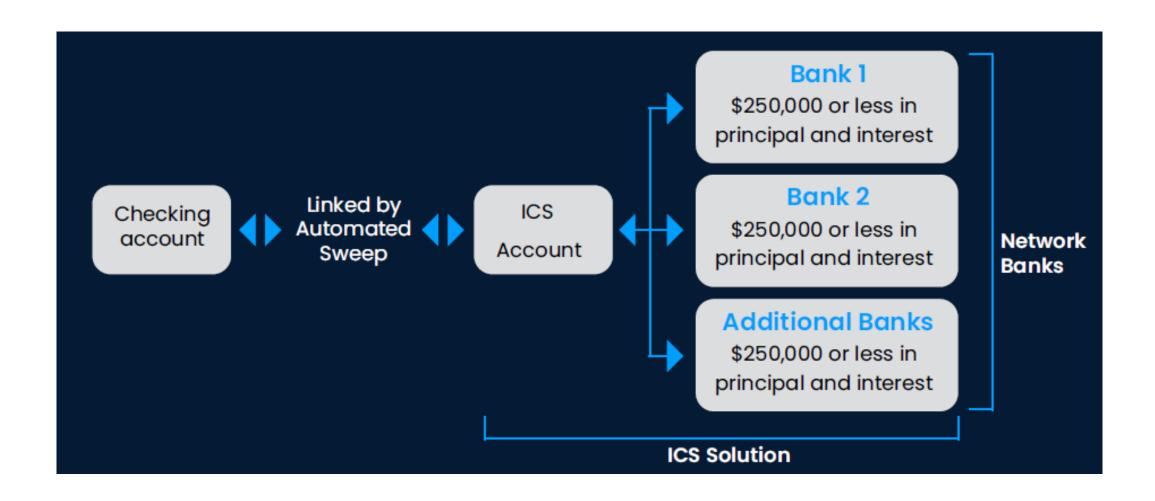
- Through account titling,
 consumers can achieve
 multiple x the standard \$250k
 insurance
- Couple with 3 beneficiaries can insure \$3,000,000
- Businesses have very limited ability to achieve more than \$250k
- Exchange accounts similarly limited

Account Type	Amount Covered by FDIC	
Single Account owned by one person	\$250,000.00 per owner	
Joint Accounts owned by two or more people	\$250,000.00 per co-owner	
Certain retirement accounts such as an IRA (non-securities)	\$250,000.00	
Revocable Trusts Accounts	\$250,000.00 per owner, per beneficiary up to 5 beneficiaries. Note that additional coverage may be available with 6 or more beneficiaries, but this is subject to specific conditions and requirements.	
Corporation, partnership, and unincorporated association accounts	\$250,000.00 per entity	
Irrevocable Trusts Accounts	\$250,000.00 for the non-contingent ascertainable interests of each beneficiary.	

One Solution – Insured Cash Sweep

- Reciprocal network of banks
- Safety: fully FDIC insurance for principal and interest
- Size: ability to insure up to \$125,000,000 per account
- Streamlined: open account at one bank, not multiple banks
- Accessibility: funds remain liquid (* may be next day)

Insured Cash Sweep – a Reciprocal Design



Thank You

ekennedy@cbpcb.com

212-843-4540